Artificial Intelligence in Finance and Quantitative Analysis



Investing Psychology and Behavioral Finance

1121AIFQA03 MBA, IM, NTPU (M5276) (Fall 2023) Tue 2, 3, 4 (9:10-12:00) (B3F17)



Min-Yuh Day, Ph.D,

Associate Professor

Institute of Information Management, National Taipei University

https://web.ntpu.edu.tw/~myday

2023-09-26



https://meet.google.com/ paj-zhhj-mya







Week Date Subject/Topics

- 1 2023/09/12 Introduction to Artificial Intelligence in Finance and Quantitative Analysis
- 2 2023/09/19 AI in FinTech: Metaverse, Web3, DeFi, NFT, Financial Services Innovation and Applications
- **3 2023/09/26** Investing Psychology and Behavioral Finance
- 4 2023/10/03 Event Studies in Finance
- 5 2023/10/10 National Day (Day off)
- 6 2023/10/17 Case Study on AI in Finance and Quantitative Analysis I





Week Date Subject/Topics

- 7 2023/10/24 Finance Theory and Data-Driven Finance
- 8 2023/10/31 Midterm Project Report
- 9 2023/11/07 Financial Econometrics
- 10 2023/11/14 AI-First Finance
- 11 2023/11/21 Industry Practices of AI in Finance and Quantitative Analysis
- 12 2023/11/28 Case Study on AI in Finance and Quantitative Analysis II





- Week Date Subject/Topics
- 13 2023/12/05 Deep Learning in Finance; Reinforcement Learning in Finance
- 14 2023/12/12 Algorithmic Trading; Risk Management; Trading Bot and Event-Based Backtesting
- 15 2023/12/19 Final Project Report I
- 16 2023/12/26 Final Project Report II

Investing Psychology and Behavioral Finance

Outline

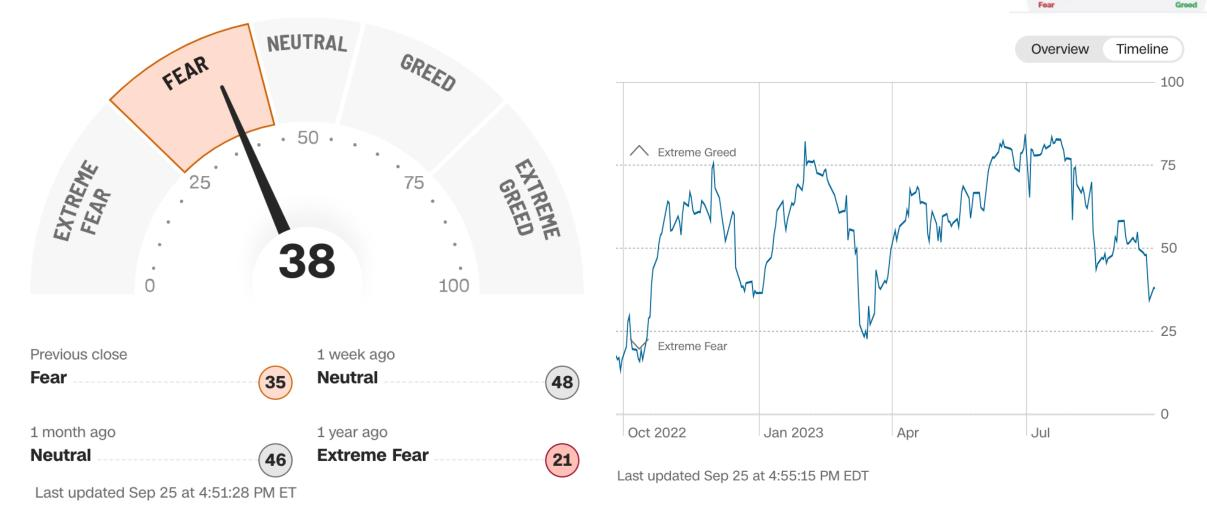
- Investing Psychology
 - Investor Sentiment
 - Consumer Psychology and Behavior
- Behavioral Finance
 - Prospect Theory: An Analysis of Decision Under Risk
 - Behavioral Heuristics and Biases in Decision Making
 - Herding Behavior in Finance

Investor Sentiment

CNN BUSINESS CNN Business (CNN Money)

Fear & Greed Index

What emotion is driving the market now?



Money

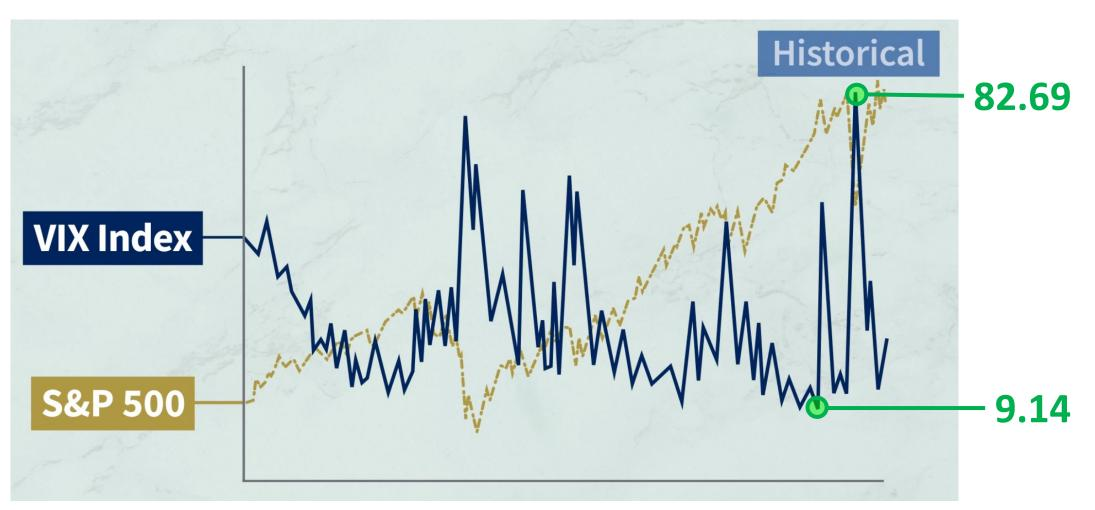
100 Extrem





VIX (Volatility Index)

An Indicator of Expected Market Volatility



Min-Yuh Day and Yensen Ni (2023),

Be greedy when others are fearful: Evidence from a two-decade assessment of the NDX 100 and S&P 500 indexes,

International Review of Financial Analysis, 90, 102856.



International Review of Financial Analysis Volume 90, November 2023, 102856



Be greedy when others are fearful: Evidence from a two-decade assessment of the NDX 100 and S&P 500 indexes

<u>Min-Yuh Day</u>^a, <u>Yensen Ni^b 🝳 🖂</u>

Source: Min-Yuh Day and Yensen Ni (2023), "Be greedy when others are fearful: Evidence from a two-decade assessment of the NDX 100 and S&P 500 indexes", International Review of Financial Analysis, Volume 90, November 2023, 102856.

Consumer Psychology and **Behavior**

How consumers think, feel, and act

Fintech Impact on Consumer Behavior



Source: http://bitcoinist.com/fintech-impact-consumer-behavior-mobile-payments/

Behavioral Finance

Richard H. Thaler (2016), Misbehaving: The Making of Behavioral Economics,



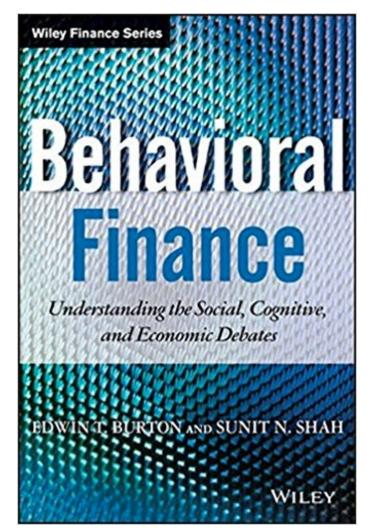
W. W. Norton & Company WINNER OF THE NOBEL Magnificent. PRIZE -Malcolm Gladwel N ECONOMIC The Making of **Behavioral Economics MISBEHAVING Richard H. Thaler** Best-selling coauthor of Nudge

Source: https://www.amazon.com/Misbehaving-Behavioral-Economics-Richard-Thaler/dp/039335279X

Edwin Burton and Sunit N. Shah (2013)

Behavioral Finance:

Understanding the Social, Cognitive, and Economic Debates, Wiley




Source: https://www.amazon.com/Behavioral-Finance-Understanding-Cognitive-Economic/dp/111830019X

Lucy Ackert and Richard Deaves (2009),

Behavioral Finance: Psychology, Decision-Making, and Markets,

South-Western College Pub

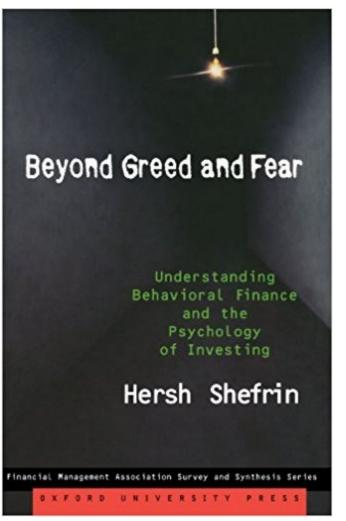


Source: https://www.amazon.com/Behavioral-Finance-Psychology-Decision-Making-Markets/dp/0324661177

Hersh Shefrin (2007), Beyond Greed and Fear:

Understanding Behavioral Finance and the Psychology of Investing,

Oxford University Press



Source: https://www.amazon.com/Beyond-Greed-Fear-Understanding-Association/dp/0195304217

Andrei Shleifer (2000),

Inefficient Markets: An Introduction to Behavioral Finance,

Oxford University Press

Clarendon Lectures in Economics

Andrei Shleifer

INEFFICIENT MARKETS AN INTRODUCTION TO BEHAVIORAL FINANCE

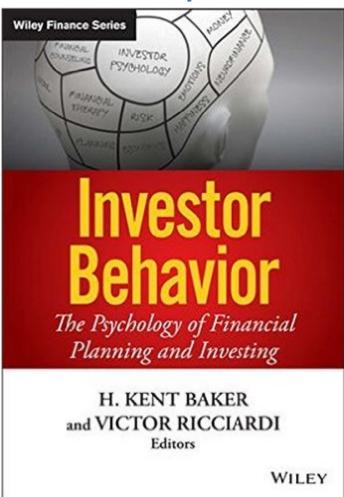


H. Kent Baker and Victor Ricciardi (2014)

Investor Behavior:

The Psychology of Financial Planning and Investing,

Wiley





"Meeting needs profitably"

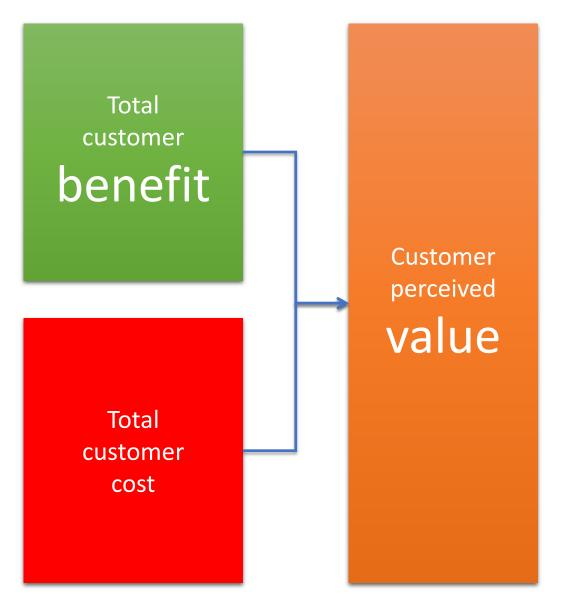
Source: Philip Kotler & Kevin Lane Keller, Marketing Management, 14th ed., Pearson, 2012



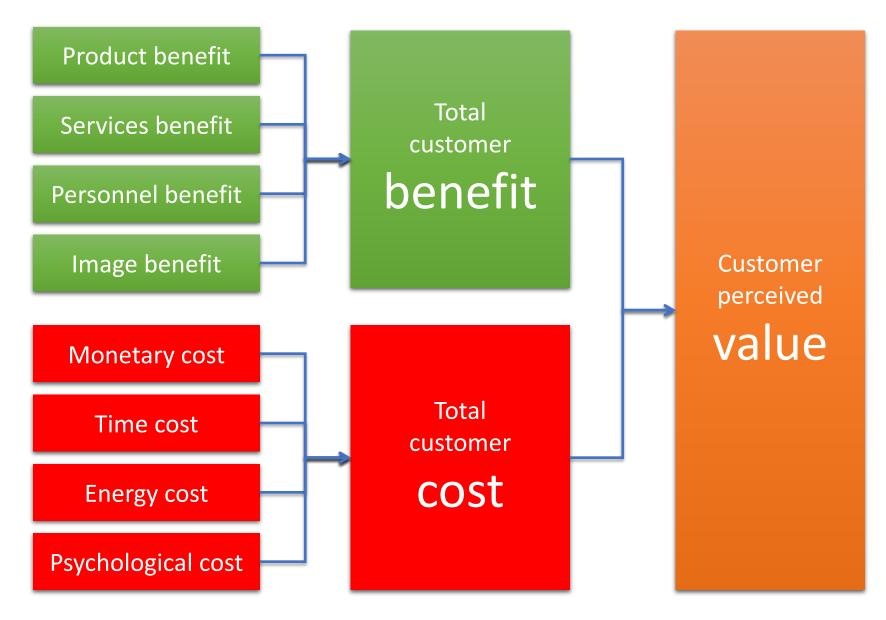
the sum of the tangible and intangible benefits and costs

Source: Philip Kotler & Kevin Lane Keller, Marketing Management, 14th ed., Pearson, 2012

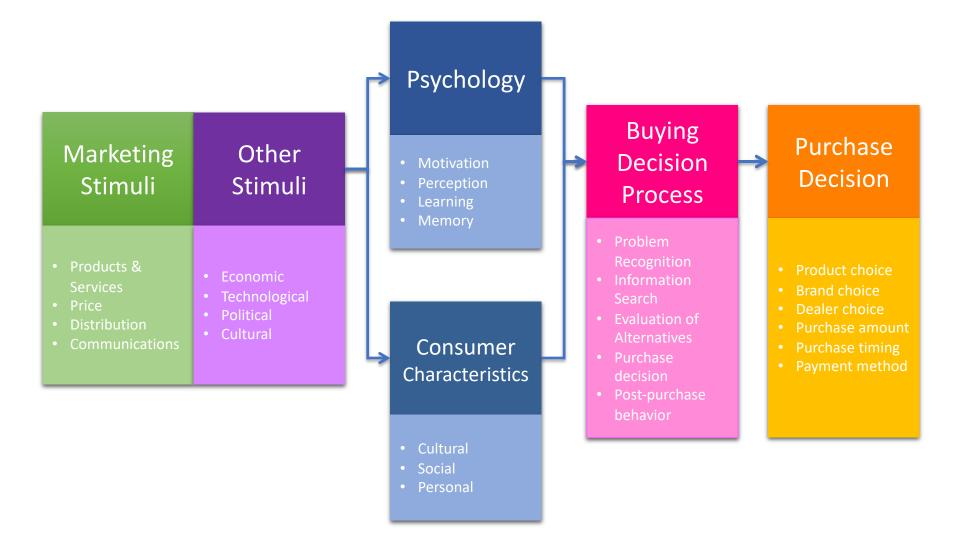
Value



Customer Perceived Value



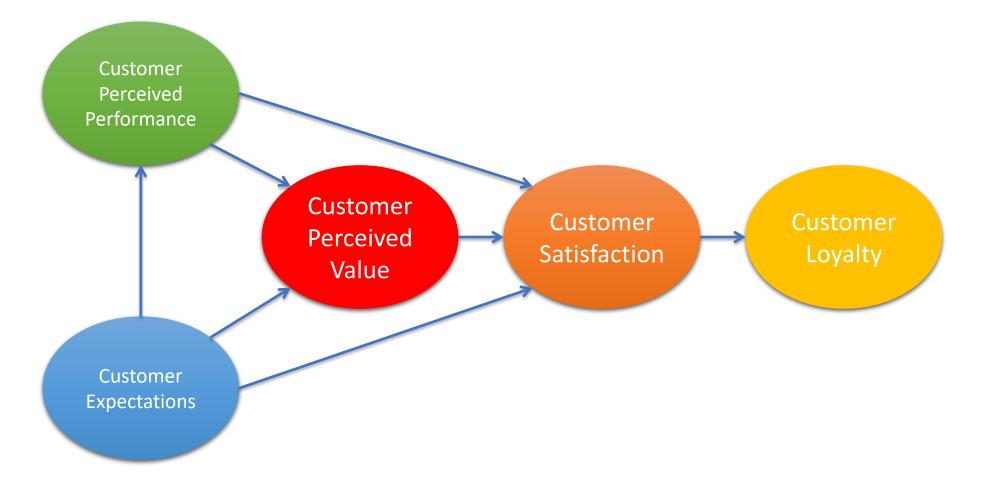
Model of Consumer Behavior



Building **Customer Value,** Satisfaction, and Loyalty

Source: Philip Kotler & Kevin Lane Keller, Marketing Management, 14th ed., Pearson, 2012

Customer Perceived Value, Customer Satisfaction, and Loyalty



Theory of Reasoned Action (TRA)

Source: Fishbein, M., & Ajzen, I. (1975). Belief, Attitude, Intention, and Behavior: An Introduction to Theory and Research. Reading, MA: Addison-Wesley.



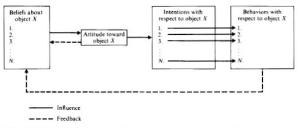


Fig. 1.1 Schematic presentation of conceptual framework relating beliefs, attitudes, intentions, and behaviors with respect to a given object.

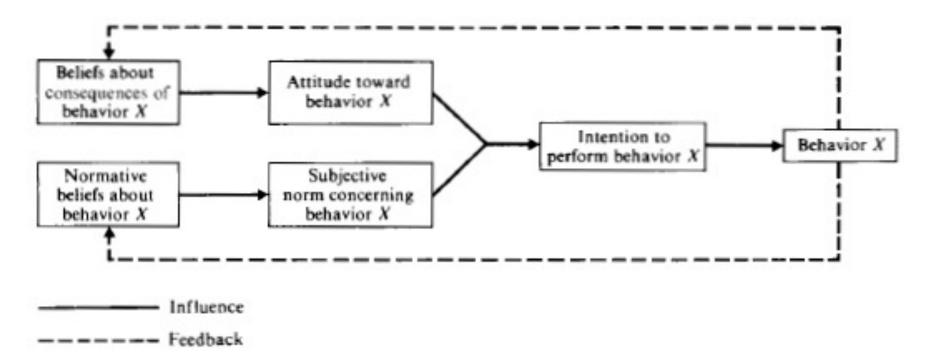


Fig. 1.2 Schematic presentation of conceptual framework for the prediction of specific intentions and behaviors.

Source: Fishbein, M., & Ajzen, I. (1975). Belief, Attitude, Intention, and Behavior: An Introduction to Theory and Research. Reading, MA: Addison-Wesley.

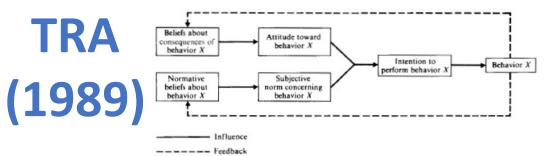


Fig. 1.2 Schematic presentation of conceptual framework for the prediction of specific intentions and behaviors.

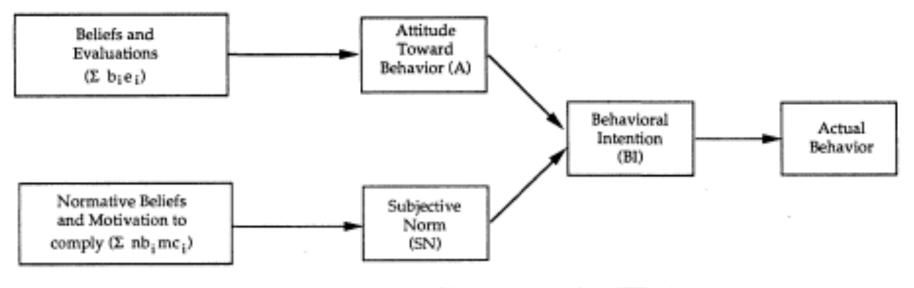


FIGURE 1. Theory of Reasoned Action (TRA).

Davis, F.D., R.P.Bagozzi and P.R.Warshaw, "User acceptance of computer technology : A comparison of two theoretical models ", Management Science, 35(8), August 1989, pp.982-1003

Theory of Planned Behavior (TPB)

Source: Ajzen, I., (1985) "From Intentions to Actions: A Theory of Planned Behavior," in J. Kuhl and J. Beckmann (Eds.) Action Control: From Cognition to behavior, Springer Verlag, New york, 1985, pp.11-39.

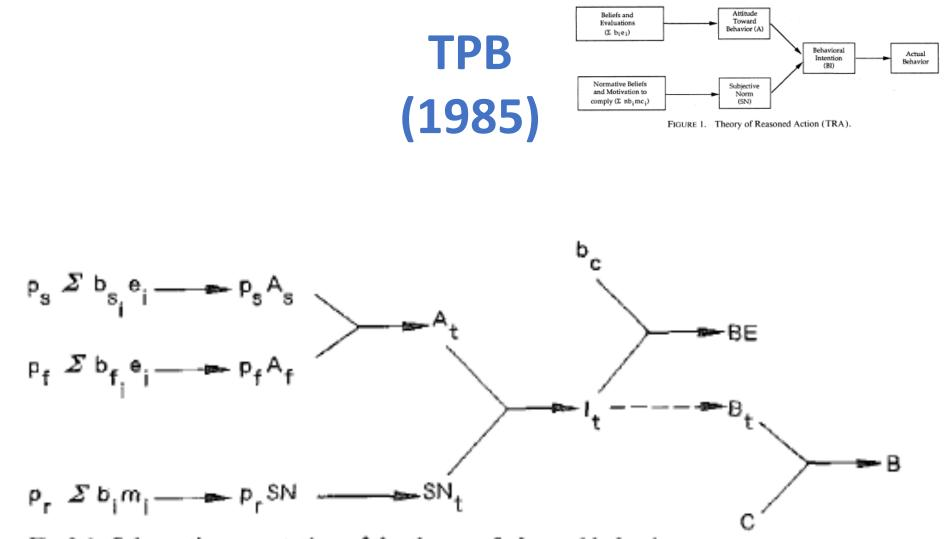


Fig. 2.1. Schematic presentation of the theory of planned behavior

Ajzen, I., (1985) "From Intentions to Actions: A Theory of Planned Behavior," in J. Kuhl and J. Beckmann (Eds.) Action Control: From Cognition to behavior, Springer Verlag, New york, 1985, pp.11-39.

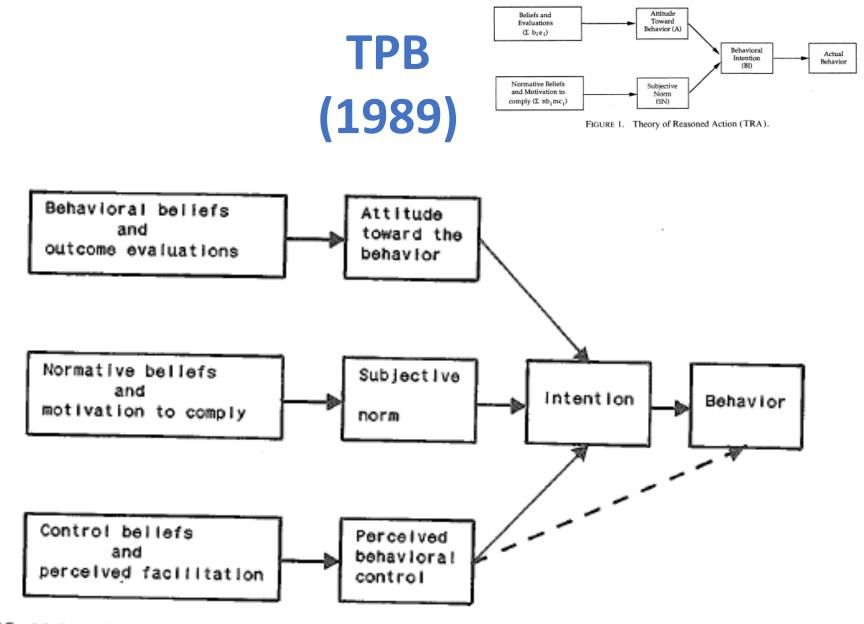


FIG. 10.2. Theory of planned behavior.

Ajzen, I., (1989) "Attitude Structure and Behavior," in A. R. Pratkanis, S. J. Breckler, and A. G. Greenwald(Eds.), Attitude Structure and Function, Lawrence Erlbaum Associates, Hillsdale, NJ, 1989, pp.241-274.

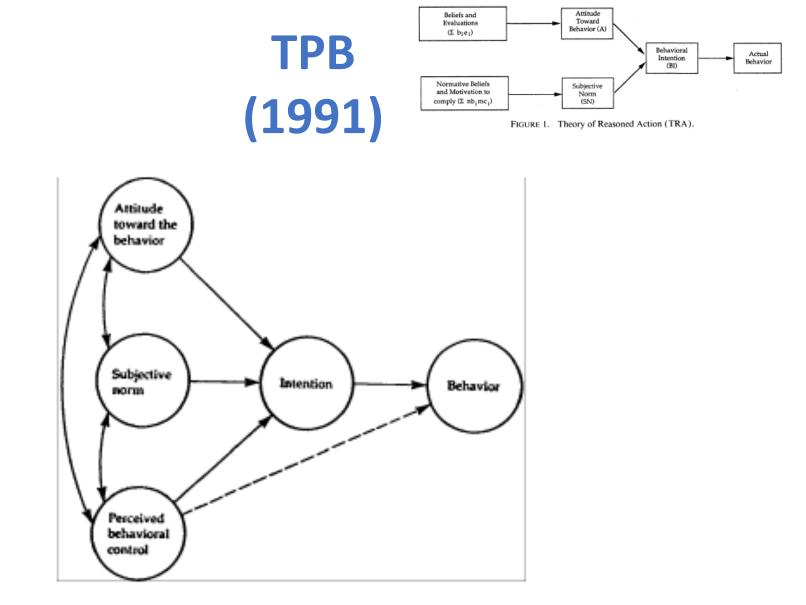
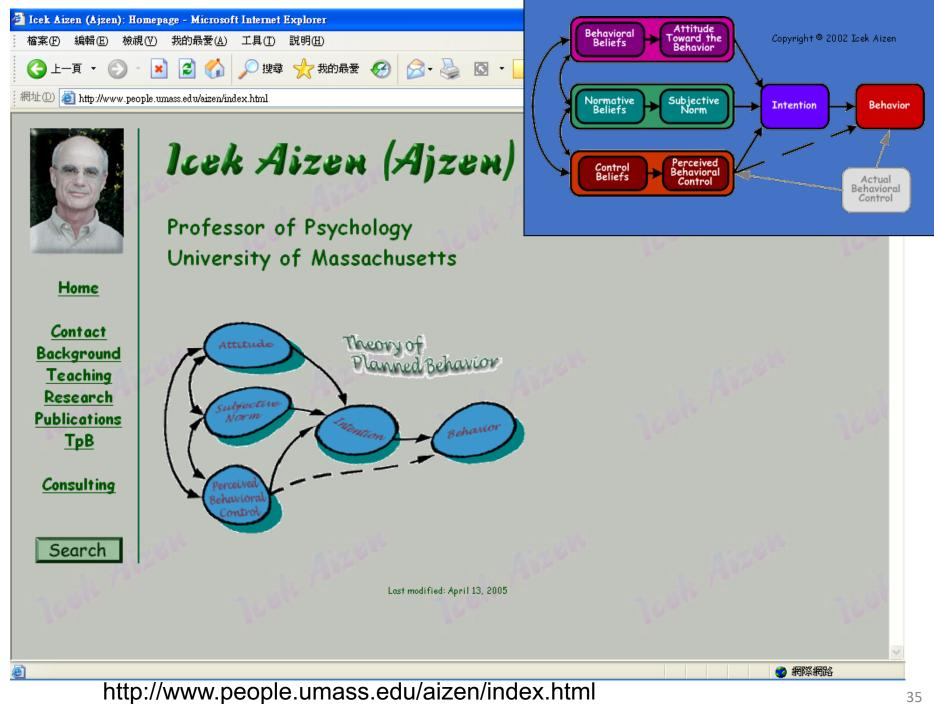


FIG. 1. Theory of planned behavior

Ajzen, I. (1991). The theory of planned behavior. Organizational Behavior and Human Decision Processes, 50, 179-211.



Technology Acceptance Model (TAM)

Source: Davis,F.D.,R.P.Bagozzi and P.R.Warshaw, "User acceptance of computer technology : A comparison of two theoretical models ",Management Science, 35(8), August 1989, pp.982-1003

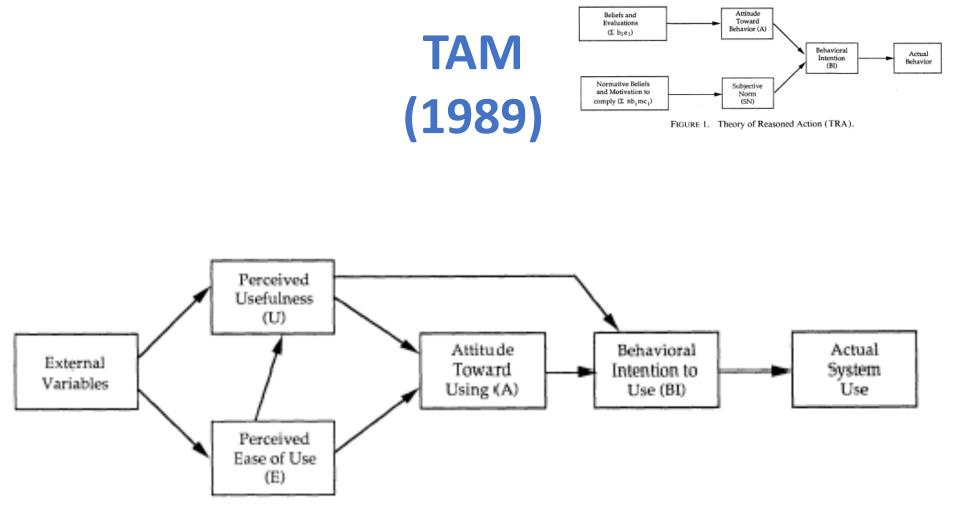


FIGURE 2. Technology Acceptance Model (TAM).



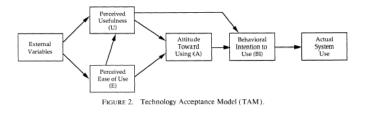
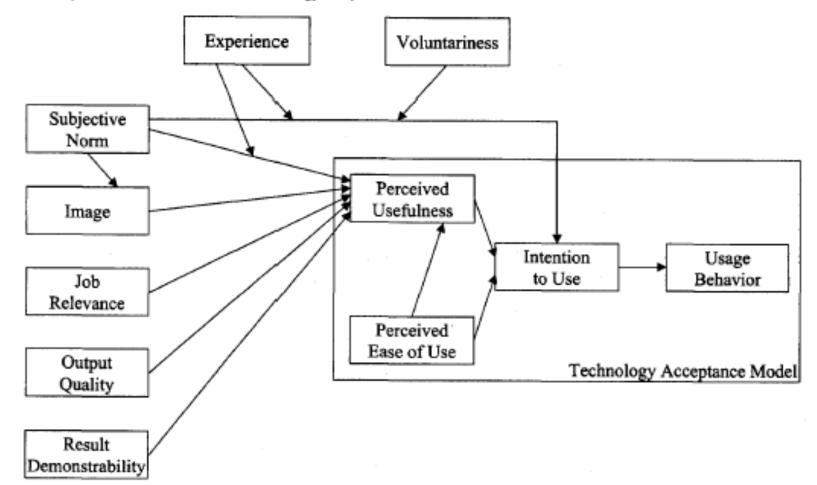


Figure 1 Proposed TAM2—Extension of the Technology Acceptance Model



Venkatesh, V., & Davis, F. D. (2000) "A theoretical extension of the technology acceptance model: Four longitudinal field studies", Management Science, 46(2), pp. 186-204.

Behavioral Finance

Rational Behavior

Irrational Behavior

Emotion

Sentiment

Modern Financial Research

- Theoretical Finance
 - study of logical relationships among assets.
- Empirical Finance
 - study of data in order to infer relationships.
- Behavioral Finance
 - integrates psychology into the investment process.

Psychology in Behavior Finance

- Beliefs
- Preferences
 - Prospect theory
 - Ambiguity aversion

Behavioral Finance Themes

- Heuristic-Driven Bias
- Framing Dependence
- Inefficient Markets

Herding Behavior

- Herding refers to the lemming-like behavior of investors and analysts looking around, seeing what each other is doing, and heading in that direction.
- There may not have been safety in numbers, but there probably was some comfort in them.

Herding Behavior in Finance

- Gavrilakis, N., & Floros, C. (2023).
 ESG performance, herding behavior and stock market returns: evidence from Europe. Operational Research, 23(1), 3.
- Youssef, M. (2022).
 What drives herding behavior in the cryptocurrency market? Journal of Behavioral Finance, 23(2), 230-239.
- Manahov, V. (2021).
 Cryptocurrency liquidity during extreme price movements: is there a problem with virtual money?
 Quantitative Finance, 21(2), 341-360.
- Hsieh, S. F., Chan, C. Y., & Wang, M. C. (2020).
 Retail investor attention and herding behavior. Journal of Empirical Finance, 59, 109-132.
- Christoffersen, J., & Staehr, S. (2019).
 Individual risk tolerance and herding behaviors in financial forecasts. European Financial Management, 25(5), 1348-1377.

Efficient Market Hypothesis (EMH)

Expected Utility Theory (EUT)

Prospect theory: An analysis of decision under risk

Prospect Theory

(Kahneman and Tversky, 1979)

ECONOMETRICA

VOLUME 47

March, 1979

Number 2

PROSPECT THEORY: AN ANALYSIS OF DECISION UNDER RISK

BY DANIEL KAHNEMAN AND AMOS TVERSKY¹

This paper presents a critique of expected utility theory as a descriptive model of decision making under risk, and develops an alternative model, called prospect theory. Choices among risky prospects exhibit several pervasive effects that are inconsistent with the basic tenets of utility theory. In particular, people underweight outcomes that are merely probable in comparison with outcomes that are obtained with certainty. This tendency, called the certainty effect, contributes to risk aversion in choices involving sure gains and to risk seeking in choices involving sure losses. In addition, people generally discard components that are shared by all prospects under consideration. This tendency, called the isolation effect, leads to inconsistent preferences when the same choice is presented in different forms. An alternative theory of choice is developed, in which value is assigned to gains and losses rather than to final assets and in which probabilities are replaced by decision weights. The value function is normally concave for gains, commonly convex for losses, and is generally steeper for losses than for gains. Decision weights are generally lower than the corresponding probabilities, except in the range of low probabilities. Overweighting of low probabilities may contribute to the attractiveness of both insurance and gambling.

Decision Making under Risk

Which of the following would you prefer?

- A:
 - •50% chance to win 1,000,
 - 50% chance to win nothing;
- B:

•450 for sure.

Which of the following would you prefer?

- A: 50% chance to win 1,000, B: 450 for sure.
 - 50% chance to win nothing;

PROBLEM 1: Choose between

A: 2,500 with probability .33, B: 2,400 with certainty.
2,400 with probability .66,
0 with probability .01;

PROBLEM 1: Choose between

A: 2,500 with probability .33, B: 2,400 with certainty. 2,400 with probability .66, 0 with probability .01; N = 72 [18] [82]*

PROBLEM 2: Choose between

C: 2,500 with probability .33, D: 2,400 with probability .34, 0 with probability .67; 0 with probability .66.

PROBLEM 2: Choose between

C: 2,500 with probability		.33, D:		2,400 with probability	.34,
	0 with probability	.67;		0 with probability	.66.
N =	- 72 [83]*			[17]	;

Expected Utility

u(2,400) > .33u(2,500) + .66u(2,400) or .34u(2,400) > .33u(2,500)

PROBLEM 3:

A: (4,000,.80), or B: (3,000).

РROBLEM 3: A: (4,000,.80), or B: (3,000). N = 95 [20] [80]*



PROBLEM 4:

C: (4,000,.20), or D: (3,000,.25).

PROBLEM 4: C: (4,000,.20), or D: (3,000,.25). N = 95 [65]* [35]

PROBLEM 5:

- A: 50% chance to win a three- B: A one-week tour of week tour of England, France, and Italy;
 - England, with certainty.

[78]*

$$N = 72$$
 [22]

PROBLEM 6:

- C: 5% chance to win a three- D: 10% chance to win a oneweek tour of England, France, and Italy;
- N = 72[67]*

- week tour of England.
 - [33]

PROBLEM 7:

A: (6,000, .45), B: (3,000, .90).

$$N = 66$$
 [14] [86]*

PROBLEM 8:

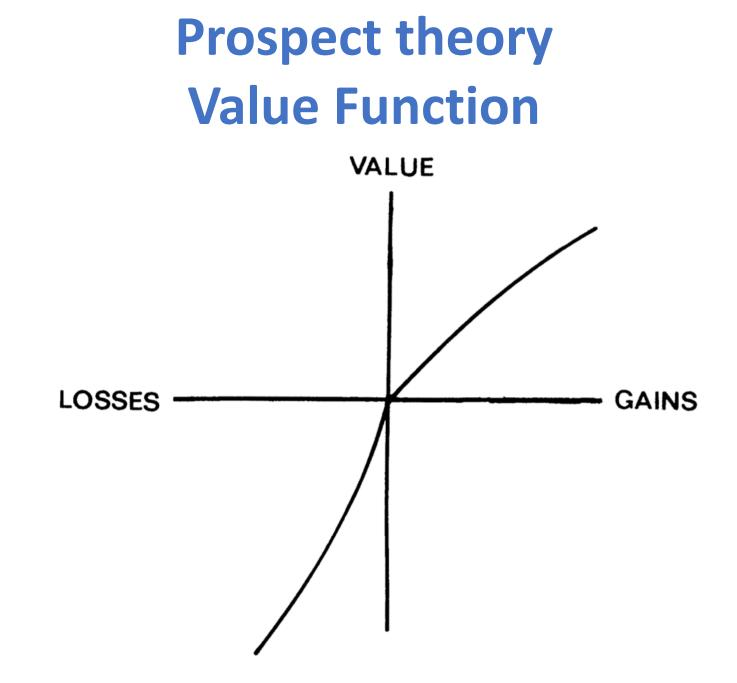
C: (6,000, .001), D: (3,000, .002). $N = 66 [73]^*$ [27]

Preferences Between Positive and Negative Prospects

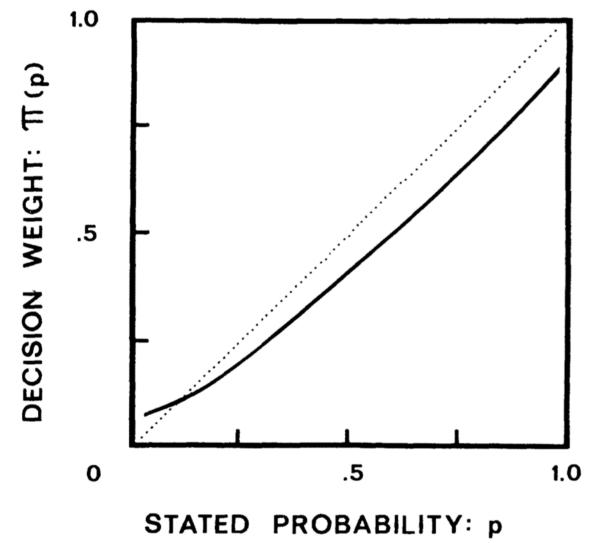
Positive prospects				Negative prospects			
Problem 3: N = 95	(4,000, .80) [20]	< (3,000). [80]*	Problem 3': N = 95	(-4,000, .80) [92]*	> (-3,000). [8]		
Problem 4: N = 95	(4,000, .20) [65]*	> (3,000, .25). [35]	Problem 4': N = 95	(-4,000,.20) [42]	< (-3,000,.25).		
Problem 7:	(3,000, .90)	> (6,000, .45).	Problem 7':	(-3,000, .90)	< (-6,000, .45).		
N = 66 Problem 8: N = 66	[86]* (3,000, .002) [27]	[14] < (6,000, .001). [73]*	N = 66 Problem 8': $N = 66$	[8] (-3,000, .002) [70]*	$[92]^* > (-6,000,.001).$ [30]		

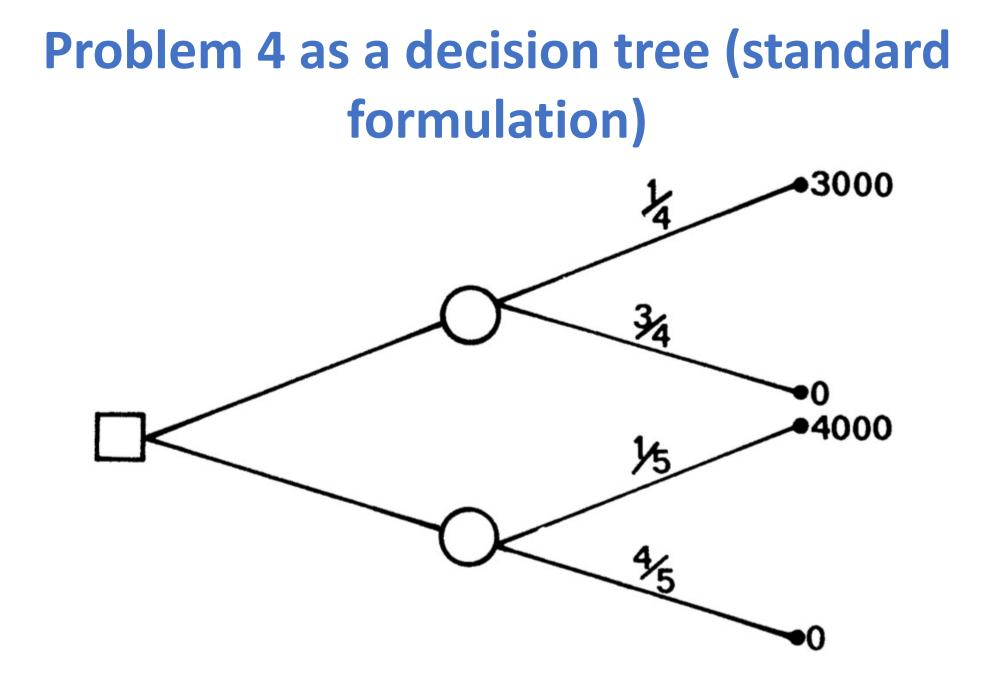
Certainty, Probability, and

Possibility

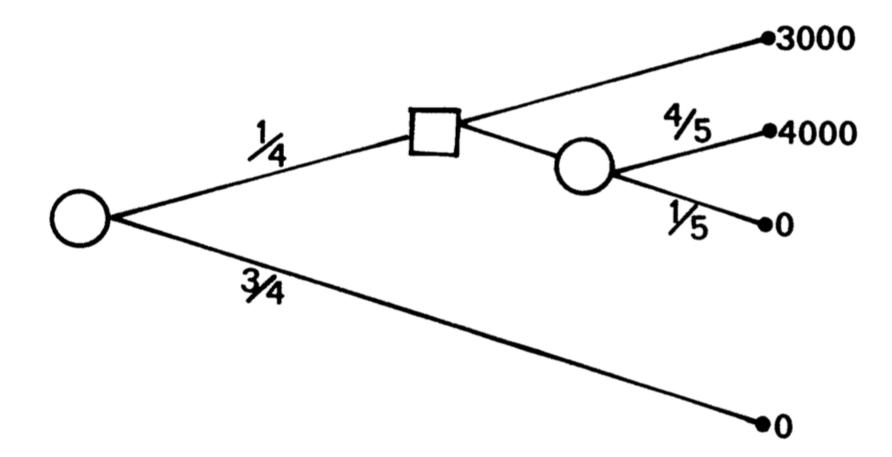


Prospect theory Weighting Function





Problem 10 as a decision tree (sequential formulation)



PROBLEM 11: In addition to whatever you own, you have been given 1,000. You are now asked to choose between

A:	(1,000, .50),	and	B :	(500).
N =	70 [16]			[84]*

PROBLEM 12: In addition to whatever you own, you have been given 2,000. You are now asked to choose between

C:
$$(-1,000,.50)$$
, and D: (-500) .
 $N = 68$ [69*] [31]

PROBLEM 13:

(6,000, .25), or (4,000, .25; 2,000, .25). N = 68 [18] [82]*

PROBLEM 13':

(-6,000,.25), or (-4,000,.25;-2,000,.25).N = 64 [70]* [30]

Problem 14:

(5,000,.001), or (5).N = 72 [72]* [28]

PROBLEM 14':

(-5,000,.001), or (-5).N = 72 [17] [83]*

- People underweight outcomes that are merely probable in comparison with outcomes that are obtained with certainty.
 - This tendency, called the certainty effect, contributes to risk aversion in choices involving sure gains and to risk seeking in choices involving sure losses.

- People generally discard components that are shared by all prospects under consideration.
 - This tendency, called the isolation effect, leads to inconsistent preferences when the same choice is presented in different form .

- People generally discard components that are shared by all prospects under consideration.
 - This tendency, called the isolation effect, leads to inconsistent preferences when the same choice is presented in different form .

- Value is assigned to gains and losses rather than to final assets and in which probabilities are replaced by decision weights.
- The value function is normally concave for gains, commonly convex for losses, and is generally steeper for losses than for gains.

- Decision weights are generally lower than the corresponding probabilities, except in the range of low probabilities.
- Overweighting of low probabilities may contribute to the attractiveness of both insurance and gambling.

Behavioral **Heuristics and Biases** in **Decision Making**

Behavioral Finance Anomalies

- The Rational Man
 - Consumer Choice with Certainty
 - Consumer Choice with Uncertainty
 - The Allais Paradox

- The Reference Point
- The S-Curve
- Loss Aversion

Behavioral Finance Anomalies

- Perception Biases
- Inertial Effects
- Causality and Statistics
- Illusions

Perception Biases

- Saliency
- Framing
- Anchoring
- Sunk Cost Bias

Inertial Effects

- Endowment Effect
- Status Quo Effect
- Disposition Effect

Causality and Statistics

- Representativeness
- Conjunction Fallacy
- Reading into Randomness
- Small Sample Bias
- Probability Neglect

Illusions

- Illusion of Talent
- Illusion of Skill
- Illusion of Superiority
- Illusion of Validity

Behavioral Finance: Two Major Foundations

- Investor Sentiment
 - creates disturbances to efficient prices.
- Limited arbitrage
 - arbitrage is never riskfree, hence it does not counter irrational disturbances.
 - Prices may not react to information by the "right" amount.
 - Prices may react to non-information.
 - Markets may remain efficient.

Arbitrage



Source: http://www.beliefnet.com/columnists/moviemom/2012/09/interview-nicholas-jarecki-of-arbitrage.html

Arbitrage



Buy Low in Market A

Heuristics

- Overconfidence
 - people overestimate the reliability of their knowledge.
- Excessive trading
- Framing Effect

Heuristics

- Regret Aversion
 - anticipation of a future regret can influence current decision.
- Disposition Effect
 - sell winners, hold on to the losers.
- Anchoring and adjustment: can create under-reaction.


Fashions and Fads

- People are influenced by each other. There is a social pressure to conform.
- Herding behavior: "safety-in-numbers".
- Informational Cascades
- Positive Feedback
- Example: excessive demand for internet IPOs. Extremely high opening day returns.

Social Influences

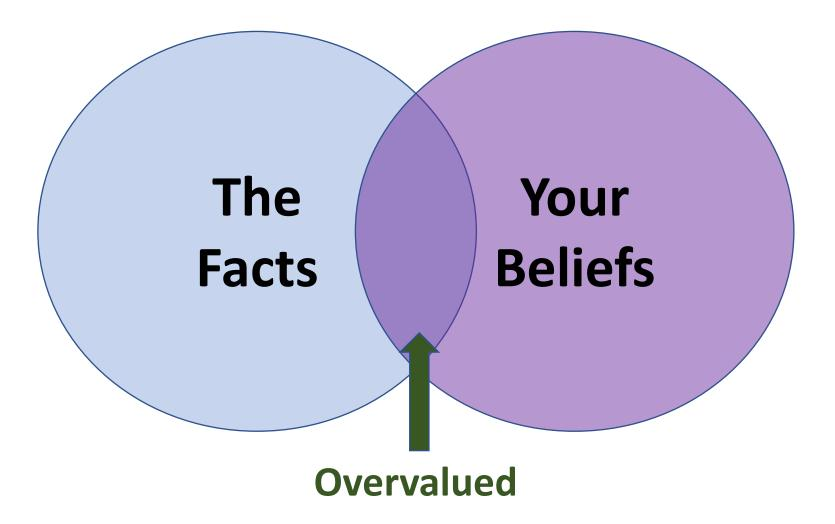
- Social norms
 - The informal opinions, rules, and procedures of a group.
 - Your piers and social groups influence your investment participation
- Herding Behavior
 - The movement into or out of a stock or industry of companies by large groups of investors.

Psychology of Belief Confirmation Bias

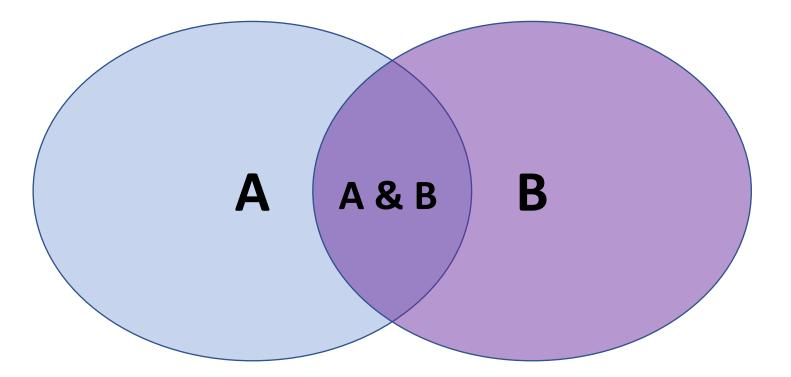


Source: https://www.interaction-design.org/literature/article/confirmation-bias-it-s-not-what-we-think-we-know-that-counts

Confirmation Bias

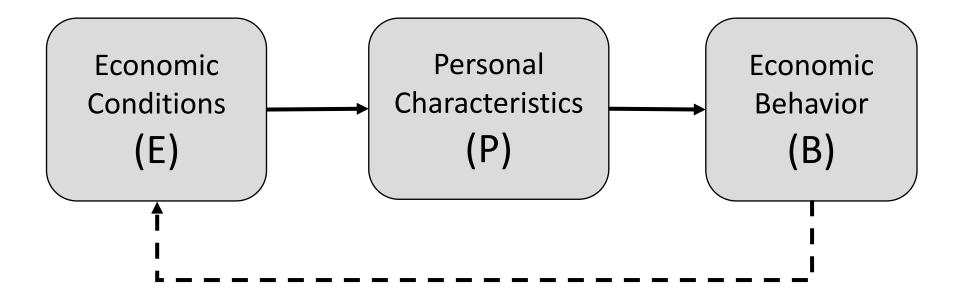


Representativeness Heuristic



P (A & B) < P (A) or P (B)

Katona's Fig. 1 Katona's Fig. 1 Katona's Economic Psychology Model



Python in Google Colab (Python101)

https://colab.research.google.com/drive/1FEG6DnGvwfUbeo4zJ1zTunjMqf2RkCrT

ython101.ipynb - Colaboratory × +		
C https://colab.research.google.com/drive/1FEG6DnGvwfUbeo4zJ1zTunjMqf2RkCrT?authuser=2#scrollTo=wsh36fLxDKC3		
▲ python101.ipynb ☆ File Edit View Insert Runtime Tools Help		SHARE
CODE TEXT I CELL CELL	✓ CONNECTED ▼	EDITING
<pre> 1 # Future Value 2 pv = 100 3 r = 0.1 4 n = 7 5 fv = pv * ((1 + (r)) ** n) 6 print(round(fv, 2)) </pre>		:
[→ 194.87		
<pre>[11] 1 amount = 100 2 interest = 10 #10% = 0.01 * 10 years = 7 4 future_value = amount * ((1 + (0.01 * interest)) ** years) 6 print(round(future_value, 2)) [> 194.87</pre>		
<pre>[12] 1 # Python Function def 2 def getfv(pv, r, n): 3 fv = pv * ((1 + (r)) ** n) 4 return fv 5 fv = getfv(100, 0.1, 7) 6 print(round(fv, 2))</pre>		
[→ 194.87		
<pre>[13] 1 # Python if else 2 score = 80 3 if score >=60 : 4 print("Pass") 5 else: 6 print("Fail")</pre>		
C+ Pass		

Summary

- Investing Psychology
 - Investor Sentiment
 - Consumer Psychology and Behavior
- Behavioral Finance
 - Prospect Theory: An Analysis of Decision Under Risk
 - Behavioral Heuristics and Biases in Decision Making
 - Herding Behavior in Finance



- Yves Hilpisch (2020), Artificial Intelligence in Finance: A Python-Based Guide, O'Reilly Media.
- Aurélien Géron (2019), Hands-On Machine Learning with Scikit-Learn, Keras, and TensorFlow: Concepts, Tools, and Techniques to Build Intelligent Systems, 2nd Edition, O'Reilly Media.
- Yves Hilpisch (2018), Python for Finance: Mastering Data-Driven Finance, 2nd Edition, O'Reilly Media.
- Paolo Sironi (2016), "FinTech Innovation: From Robo-Advisors to Goal Based Investing and Gamification", Wiley.
- Chris Kelliher (2022), Quantitative Finance With Python: A Practical Guide to Investment Management, Trading, and Financial Engineering, Chapman and Hall/CRC.
- Susanne Chishti and Janos Barberis (2016), "The FINTECH Book: The Financial Technology Handbook for Investors, Entrepreneurs and Visionaries", Wiley.
- Richard H. Thaler (2016), Misbehaving: The Making of Behavioral Economics, W. W. Norton & Company
- Lucy Ackert and Richard Deaves (2009), "Behavioral Finance: Psychology, Decision-Making, and Markets", South-Western College Pub.
- Hersh Shefrin (2007), "Beyond Greed and Fear: Understanding Behavioral Finance and the Psychology of Investing", Oxford University Press.
- Edwin Burton and Sunit N. Shah (2013), "Behavioral Finance: Understanding the Social, Cognitive, and Economic Debates", Wiley.
- Daniel Kahneman and Amos Tversky (1979), "Prospect theory: An analysis of decision under risk." Econometrica: Journal of the econometric society (1979): 263-291.
- Day, M. Y., & Ni, Y. (2023). Be greedy when others are fearful: Evidence from a two-decade assessment of the NDX 100 and S&P 500 indexes. International Review of Financial Analysis, 90, 102856.
- Manahov, V. (2021). Cryptocurrency liquidity during extreme price movements: is there a problem with virtual money? Quantitative Finance, 21(2), 341-360.
- Gavrilakis, N., & Floros, C. (2023). ESG performance, herding behavior and stock market returns: evidence from Europe. Operational Research, 23(1), 3.
- Hsieh, S. F., Chan, C. Y., & Wang, M. C. (2020). Retail investor attention and herding behavior. Journal of Empirical Finance, 59, 109-132.
- Christoffersen, J., & Staehr, S. (2019). Individual risk tolerance and herding behaviors in financial forecasts. European Financial Management, 25(5), 1348-1377.
- Frijns, B., & Huynh, T. D. (2018). Herding in analysts' recommendations: The role of media. Journal of Banking & Finance, 91, 1-18.